

Northcoast Hope Academy serves the Broadway-Slavic Village community where generations of students have attended Hope Academy and can walk to school. Students and staff embrace the motto, "Panther Pride, Deep Inside-

-We are a TEAM!".

A long-standing staff and involved principal are committed to working with students and their families to ensure the best educational opportunities. The award-winning School promotes student social and emotional growth through development of self-awareness, empathy, and a strong work ethic. In addition to core subjects, students participate in Art and PE classes during the school day and have numerous extracurricular opportunities including sports, clubs, and STEM coursework.

Students and families benefit from lively campus life with monthly activities such as Donuts with Dads, Muffins with Moms, and Career Day. Additionally, the School provides free afterschool tutoring, on-site counseling services, and summer programs.

#### MISSION STATEMENT

To provide a 21st Century learning environment to enable students to reach academic goals and become responsible 21st Century citizens.



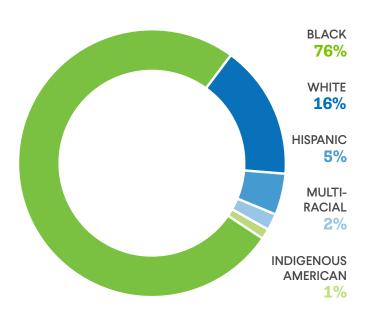





**GRADES SERVED** Early K - 8 STUDENTS SERVED 287 PRINCIPAL Dr. Martin Ngom **REGIONAL VICE PRESIDENT** Sherree Dillions **SCHOOL YEAR OPENED** 2003-04 MANAGED BY ACCEL SINCE 2015-16 **AUTHORIZER** St. Aloysius Orphanage

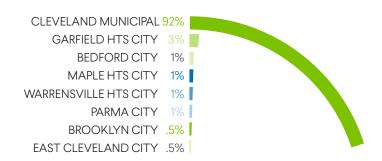


# STUDENT DEMOGRAPHICS





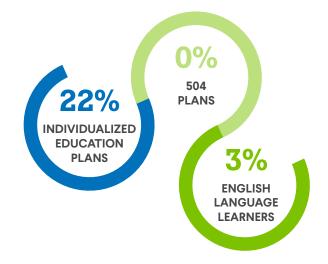
# DISTRICTS OF RESIDENCE



# **INSTRUCTIONAL & SUPPORT STAFF**

AVERAGE CLASS SIZE	15
STUDENT TO STAFF RAT	TO 7:1

## SPECIAL POPULATIONS



100% ECONOMICALLY DISADVANTAGED

35% STUDENT MOBILITY RATE

2% UNHOUSED

#### **HIGHLIGHTS**

- Achieved three stars in Progress for meeting state expectations in student academic progress
- Provided 1162 instructional hours,
   26% more than the Ohio requirement for charter schools
- Improved facility with new windows, interior painting, central air conditioning of shared space, and security system
- Expanded leadership support included Deborah Franklin and award-winning Executive Principal Willie Banks for the 2024-25 school year

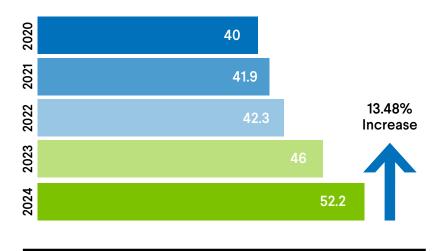
## STATE REPORT CARD

PERFORMANCE INDEX SCORE <b>52.2</b>	OVERALL RATING
ACHIEVEMENT COMPONENT	EARLY LITERACY COMPONENT
PROGRESS COMPONENT	EARLY LITERACY COMPONENT 39.6%
GAP CLOSING COMPONENT	PROMOTION TO GRADE 4 61.9%

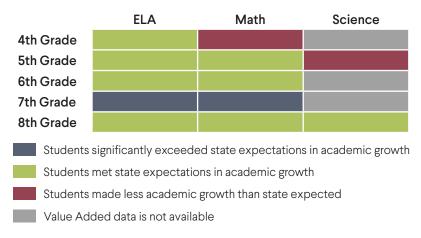


The academic goal of Hope Academy by the end of the 2023-24 school year was to increase the state performance indicator. Hope Academy successfully achieved a year-over-year improvement of 6.2 points (over 13%).

#### YOY PERFORMANCE INDEX SCORE



# PROGRESS COMPONENT RATINGS BY SUBJECT & GRADE LEVEL









## **SCHOOL BOARD MEMBERS**

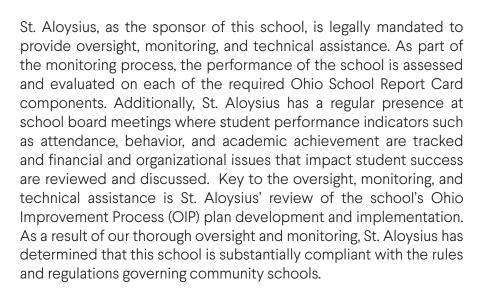
**ELAIN VANCE** 

**DOROTHY CURTIS** 

**CLIFFORD KING** 

**BRENDA DIXON** 

# JUANITA WILLIAMS-REYNOLDS



All community school sponsors are required to submit a written report of the evaluation results of the school's academic, financial, and organizational performance, as well as the school's legal compliance with Ohio Revised Code, Ohio Administrative Code, and to the terms of the Community School contract. This report must be made available to parents of students enrolled in the community school by November 30th of each year under ORC 3314.023 (C). An Annual Report regarding the performance of this school and other schools under the sponsorship of St. Aloysius will be posted on our website at <a href="https://www.stalschildren.org/charterschools">www.stalschildren.org/charterschools</a> and <a href="https://www.charterschools.goec.com">www.charterschoolspec.com</a> no later than November 30, 2024. Parents are urged to review this report, in addition to other monitoring and evaluation reports available through the school or the sponsor for a full understanding of the school's performance.





## FINANCIAL DATA

 State Sources
 2,842,527.12

 Federal Sources
 996,752.00

 Local Sources
 861.44

 TOTAL REVENUES
 \$3,840,140.56

Salaries & Wages 271,499.14
Employee Benefits 92,626.79
Purchased Services 3,140,270.36
Supplies & Materials 2,577.00
Capital Outlay 150,236.92
Other Expenses 0
TOTAL EXPENSES \$3,657,210.21

At time of publication, 2024 fiscal year data was not available from the Ohio Auditor of State. For updated information visit: <a href="https://www.auditor.state.oh.us">www.auditor.state.oh.us</a>



